

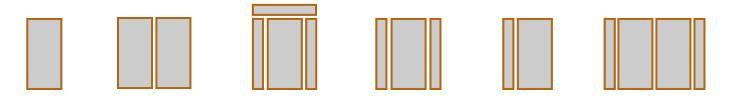
How to Measure Guide



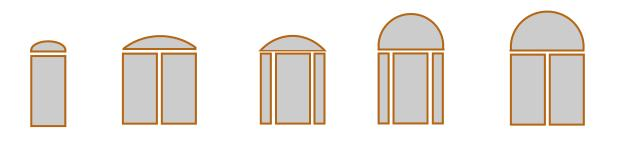
DISCLAIMER: This measure guide is intended to help you to determine the size of your door unit. Abby Iron Doors are not responsible for any dimensions. We recommend that your door installer verify all dimensions. Call us for further assistance.



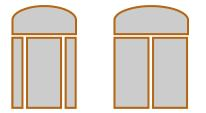
If the top of the door unit is flat as shown below, use *Flat Top* measuring guide



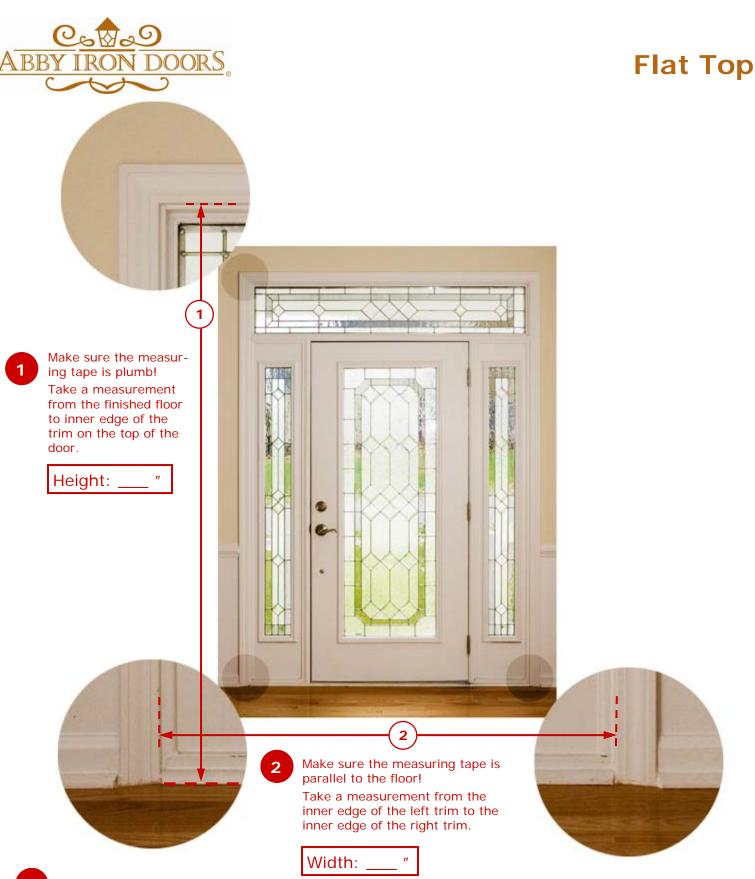
If you the top of the door is arch or round as shown below, use Arch and Round Top measuring guide



If the top of your doors is elliptical (as shown below) or other unique shape, you may use *Arch and Round Top* measuring guide, but you may need to supplement with a template:



DISCLAIMER: This measure guide is intended to help you to determine the size of your door unit. Abby Iron Doors are not responsible for any dimensions. We recommend that your door installer verify all dimensions. Call us for further assistance.

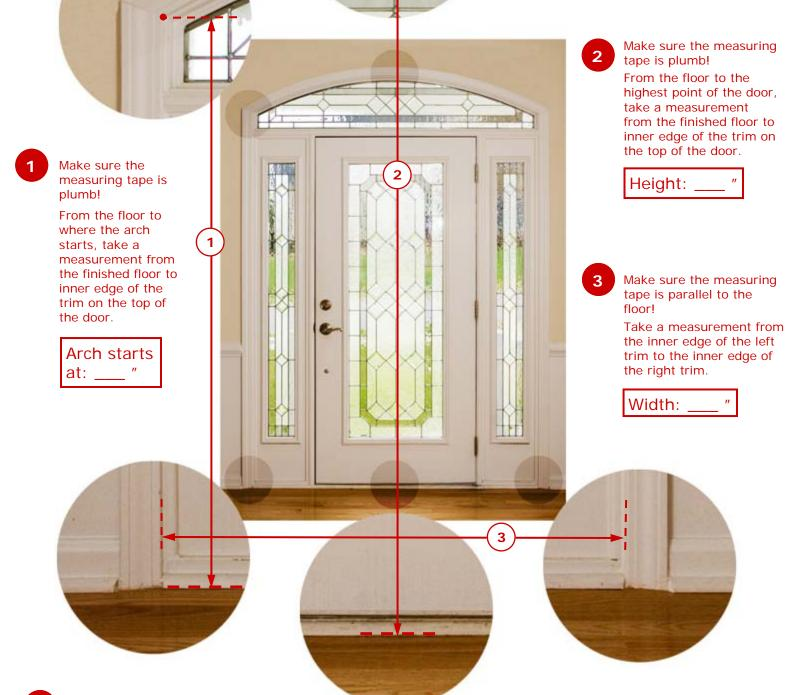


3 IMPORTANT!

Please inform your sales rep that you are providing the dimensions based from this measuring guide and not from your contractor or your own measurement.



Arch or Round Top



4 IMPORTANT!

Please inform your sales rep that you are providing the dimensions based from this measuring guide and not from your contractor or your own measurement.